

Light **34**Light source: discharge lamps

Serie **SN343** + SSS X YY ZZ Mounting: suspended Technical sheet Rev. B 11-2015 Measures in mm

DESCRIPTION

Dimensions - Area exposed to wind pressure - Weight

Height	Width	Lenght	Diameter	Area esposed to wind (S)	Weight (A)	Weight (E)
270 mm			530 mm	0.112 m ²	11.0 Kg	9.0 Kg

- (A) Max weight of light fixture with electromagnetic wiring.
- (E) Max weight of light fixture with electronic wiring.

Electrical characteristics (electromagnetic wiring)

Voltage	Frequency	IP	Insulation class		Cosφ	Oper. Temp. °C
230V	50Hz	66	CLII 🗆	CLI 🛓 (on request)	> 0.9	-30+40

Electrical characteristics (electronic wiring)

Voltage	Frequency	IP	Insulation class	Cosφ	Oper. Temp. °C
208-277V	50/60Hz	66	CLII □ CLI + (on red	quest) > 0.9	-30 +50

Conformity

((2014/35/UE	2014/30/UE	2011/65/UE	(ErD)
6	(LVD)	(EMC)	(RoHS)	(LIF)

Mounting system

- Threaded tube G3/4" male in brass, with quick locking system.
- Suitable only for suspended mounting.

Materials

- Die-cast and sheet aluminun (UNI EN 1706).
- Brass.
- Tempered glass.
- Screws in stainless steel and brass.

Structure - Main components

- Upper frame with circular shape in die-cast and sheet aluminum with quick locking system, composed by a threaded tube G3/4" male in brass, with inside cable gland.
- Lower tilting frame with circular shape in die-cast aluminum, for access to the auxiliary and optical compartment, composed of a ring with support function for the screen, the optical system and the control gear.
- Wiring plate in sheet aluminum, easily removable.
- Silicone gascket betwen frames.
- Screen flat transparent in tempered glass. Shock resistance: IK08.

Optics

- Reflector mod. 5 regulable (\pm 12,5°) street lighting .
- Reflector mod. 7 regulable (+ 12,5°) street lighting and mixed areas.
- Installation on the side of street.

Accessories

- Outdistanced decorative ring, in sheet aluminum (Ø 750 mm), code 0006.082
- Adherent decorative ring, in sheet aluminum (Ø 750 mm), code 0006.083

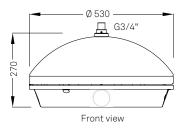
Operations and maintenance

- To open the light fixture and to access to the wiring and optic compartment, simply push the two clips springs and rotate the lower frame.
- Automatic disconnector when opening the light fixture.
- Electric auxiliaries individually replaceable.
- During maintenance operations, no part or component is detached from the structure.
- During installation, follow the instructions for the correct optic orientation on the
- Periodic maintenance (about once a year) for external cleaning of the structure and screen from dust and smog, and the control of fastening of all screws, must be performed with light fixture switched off and cold.

Painting

- Standard color is metalized matt dark gray, type Neri.
- Other colours of RAL range on request.
- Information about paint steps used on this product in specific technical sheet.

DRAWINGS AND TECHNICAL INFORMATIONS





DECORATIVE ACCESSORIES





Distanced decorative ring - cod. 0006.082 Weight Kg 0.8



Adherent decorative ring - cod. 0006.083 Weight Kg 1.0

${\bf Code\ construction}$

To configure the complete code of luminaire, add in sequence after **Serie** code, the others parts of code: Ballast-screen (**SSS**) + Optic (**X**) + Lamp predisposition (**YY**) + Wiring type (**ZZ**). See configurations tables on the following page.



Light 23 -24 -34 - 37 Screen - Optics - Wirings Discharge lamps source Cod. - - - - SSS X YY ZZ

Technical sheet Rev. B 11-2015

CONFIGURATION WITH ELECTROMAGNETIC WIRINGS

Screens

Cod. SSS	Light fixture series	Materials	Finiture	Shock R.
A21	233 • 243 • 343 • 373	Transparent flat glass	Transparent	IK08
A09	230-231-232-241-341-371	Acrylic(PMMA)	Frosted	IK06
A11	230-231-232-241-341-371	Acrylic (PMMA)	Transparent	IK06
A41	231-241-341-371	Polycarbonate o (PC)	Transparente	IK10
	(only with wiring 36)			
A42	231-241-341-371	Polycarbonate (PC)	Frosted	IK10
	(only with wiring 36)			

Optics

Cod. X	Туре	Lighting classes	Classe IES	
5	mod. 5 - reg. (± 12,5°)	Street lighting.	Full cut-off	
7 mod 7 - reg (+ 12 5°)		Street and mixed areas lighting	Full cut-off	

- Reflector mod. 5 and 7 regulable, in pressed aluminum sheet, polished and oxidized (thickness 1 mm - purity 99.90%).
- Lampholder regulable for a optimal positioning of lamp.
- Height of installation: from 5.0 to 9.5 meters.

Wirings (Predisposition for lamps with optical and socket)

Cod. YY	Cod. YY Lamps predisposition		0	ptic	s	Sockets
32	(MT) Metal halide - (ST) Sodium H.P.	70	5	7		E27
33	(MT) Metal halide - (ST) Sodium H.P.	100	5	7		E40
35	(MT) Metal halide - (ST) Sodium H.P.	150	5	7		E40
36	(MT) Metal halide - (ST) Sodium H.P.	250	5	7		E40

- Electromagnetic ballast with high efficiency (CELMA class ${\sf EEI} = {\sf A3}$), with thermal protection .
- Electronic ignitor (pulses until to 4.5 KV).
- Power factor correction capacitor.
- Ceramic lamp holders in relation to the type of lamp.
- Electric components on wiring plate easily removable with plug-in connections.
- Automatic disconnector when opening.
- Terminal board for cables with max section of 2,5 mm².

Wirings (Characteristics)

Cod. ZZ	Details
19	Insulation class CL II - Fuse 400V-6.0A gG (8.5 x 31.5 mm) - Aut. disconnector

Note

- Use lamps with efficiency \geq di 90 lm/W. The lamps are not included in the wiring.
- On request can be realized other wiring configurations.

CONFIGURATION WITH ELECTRONIC WIRINGS

Screens

Cod. SSS	Light fixture series	Materials	Finiture	Shock R.
E21	233-243-343-373	Tempered flat glass	Transparent	IK08
E09	230-231-232-241-341-371	Acrylic (PMMA)	Frosted	IK06
E11	230-231-232-241-341-371	Acrylic (PMMA)	Transparent	IK06

Optics

	Cod. X	Туре	Lighting classes	Classe IES
	5	mod. 5 - reg. (±	Street lighting.	Full cut-off
		12,5°w)		
	7	mod. 7 - reg. (+ 12,5°)	Street and mixed areas lighting.	Full cut-off
ĺ	B mod. B - fixed		Mixed areas lighting - strong deep light beam	Semi cut-off

- Reflector mod. 5 and 7 regulablein pressed aluminum sheet, polished and oxidized (thickness 1 mm purity 99.90%).
- Reflector mod. B, assembled with parts in aluminum sheet polished and oxidized.
- Lampholder regulable for a optimal positioning of lamp.
- Height of installation: from 5.0 to 9.5 meters.

Wirings (Predisposition for lamps with optical and socket)

Cod. YY	Lamps predisposition		0	ptic	cs	Sockets
C5	C5 CPO-TT (Philips)		5	7	В	E40 - PGZ12
C6	CPO-TT (Philips)	140	5	7	В	E40 - PGZ12
C7	CPO-TT (Philips)	210			В	PGZ18
D5	(ST) Sodium H.P.	100	5	7		E40
D6	(ST) Sodium H.P.	150	5	7		E40

- Programmable electronic ballast with auto self diagnostics functions, protected against short circuit, over-temperature and over-voltages up to 10 kV (EN61547).
- Estimated life B10 a 80.000 h.
- Ceramic lamp holders in relation to the type of lamp.
- Electric components on wiring plate easily removable with plug-in connections.
- Automatic disconnector when opening.
- Terminal board for cables with max section of 2,5 mm².

Function of electronic ballast

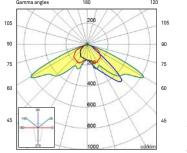
Cod. ZZ	Details			
06	DALI - NCL (Neri Costant lumen)			
13	NVL6H (automatic control integrated for lighting flux reduction) - 30% for 6 hours			

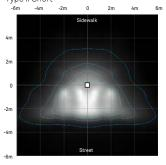
Note

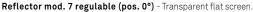
- Use lamps with efficiency \geq di 90 lm/W. The lamps are not included in the wiring.
- * Reflector mod. B, only with screen cod. E21, for models: 343 e 373.
- On request can be realized other wiring configurations.

PHOTOMETRY OF REFERENCE

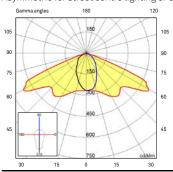
Reflector mod. 5 regulable (pos. 0°) - Transparent flat screen. Asymmetric for street lighting - Full cut off - Type II Short








Asymmetric for street centre lighting or cycle path lighting - Full cut off - Type I Short.





Reflector mod. B - - Transparent flat screen (only for series 343 and 373). Asymmetric for mixed areas lighting - strong light beam in deep - Semi Cut off

