

Project location:		
Project name:		
Model code #:	Date	

Fixture type:	nerinorthamerica.com
	Rev. A - 2016

DESCRIPTION:

Circular shaped light fixture for suspended installation on post or wall brackets, with coupling in hot galvanized steel tube (G3/4") threaded.

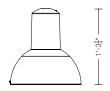
Tilting lower frame for acces to auxiliary and optic compartment. Electrical components on plate easily removable. Optic system with various asymmetric geometry with refractive lens in acrilic extraclear and screen in flat transparent tempered glass. Light source with LED module (power led's), combined to a large heat sink in aluminium in continuity with frame for an optimal control of temperature and self regulating power rated for a operative life of over 100,000 hours (15 years).

The Light Nova, require low-maintenance due to Leds sources and IP66, and is ideally for illuminating urban streets, park, cycle paths or pedestrian walkways. The suggested height of installation from 13.5' to 25.5'.

LIGHT NOVA

LED Source - Contemporary Voltage = 120-277, 50/60 Hz

EPA = 0.753 ft² Weight = 23.15 lb (10.5 Kg) Height (A) = 1' - 3 3/4" Diameter (Ø) = 1' - 2 3/4"







Compliance:

UL Standard 1598 CSA C22.2 no.250.0-8

MODEL:

code sample: SUN03L173N302 (=SU+N03L+17+3+N3+02)

Mounting	Series	Optic system	ССТ	Lumen output	Driver function
SU = Suspended	N03L = Light Nova LED	17 = type IV Short 18 = type VS Very Short 19 = type I Medium 20 = type II Short 21 = type III Medium 22 = type III Medium	1 = 3,000K 3 = 4,000K	N1 = 3,500 lm N2 = 4,500 lm N3 = 6,000 lm N4 = 7,500 lm (*)	02 = 1-10V + NCL 71 = Manual dimming

SPECIFICATIONS:

Construction:

- Frame composed with an upper conical element and a lower semisphere, with a tilting ring for access to wiring and optical compartment and for the support of screen.
- Heat sink inside in continuity with frame.
- Suitable for wet location (IP 66).

Materials:

- Die-cast aluminium (ASTM B179-82)
- Hot galvanized steel
- Screen in flat tempered glass: IK08
- Stainless steel screws

Finish

- Standard colour is dark grey NERI type.
- Information about paint steps used on this product in specific technical sheet.

Mounting

- Suspended installation with threaded tube (G 3/4" -UNI 338;ISO 228/1).

Operation and maintenance:

- Follow the instructions for operation and maintenance.
- No maintenance is required, except a periodic cleaning of the screen from dust.

TECHNICAL DATA:

Electrical:

- Compliance: UL Standard 1598 CSA C22.2 no.250.0.
- Voltage: 120-277V (universal).
- Rated power: from 31W to 73W.
- Frequency: 50/60Hz.
- Protection rating: IP66.
- Operating temp.: -22°F +104°F (-30°C +40°C).
- Osmotic valve for pressure compensation.
- Automatic disconnector when opening.
- Electronic ballast with self-diagnostic functions and monitoring of over temperatures. Estimated life: B10 at 80.000 hours.
- Electronic sensor on led plate for the control of over temperatures.
- Surge protection 4kV/4kV

Optical Features:

- Light source: power leds
- Lumen output: from 3,500 to 7,500 lm
- Color temperature: 3,000K or 4,000K
- Chromatic Rendering Index: CRI > 70
- Estimated life: 100,000 hours (L85-Ta 25°C)
- Protection rating: IP66
- Refractive lens in acrylic (PMMA)
- Screen in flat tempered glass: IK08

On demand features:

- Painting:colour of RAL range.
- Information about paint steps used on this product in specific technical sheet.

CONFIGURATION TABLES:

Configuration tables of luminous fluxes. The efficacy (lm/W) on table refers to the

complete system.

3,000 K - Colour temperature				
Code Im output Watt Im/W				
1N1	3,500	35	100	
1N2	4,500	47	96	
1N3	6,000	63	95	

4,000 K - Colour temperature				
Code Im output Watt Im/W				
3N1	3,500	31	113	
3N2	4,500	42	107	
3N3	6,000	56	107	
3N4	7,500	73	103	

Configuration of driver functions

Code	Driver function
02	1-10V control + constant flux control (1-10V + NCL)
71	Optional: Internal manual dimming control allowing up to 50% light reduction. Setup by qualified operator and with powerline disconnected.

On demand features

- Painting: colour of RAL range.

Note:

- (*): flux size available only with 4,000K.



Project location:		
Project name:		
Model code #:	Date	

Fixture type: nerinorthamerica.com

LIGHT NOVA

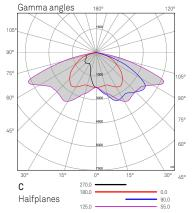
LED Source - Comfort range Contemporary

PHOTOMETRIC VALUE

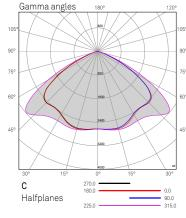
LM-79 test and reports are performed in accordance with IESNA standards.

The gamma angles diagram refer to the flux of 7,500 lm.

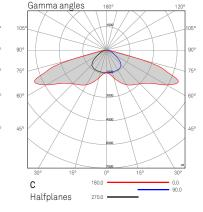
OPTIC NLG 17 - Type IV Short Full Cutoff



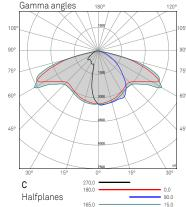
OPTIC NLG 18 - Type VS Very Short Full Cutoff

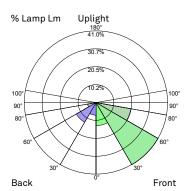


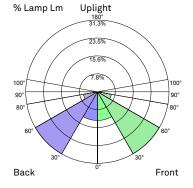
OPTIC NLG 19 - Type I Medium Full Cutoff



OPTIC NLG 20 - Type II Short Full Cutoff







% Lamp Lm	Uplight	
•	180° 27.9%	
	27.9%	
	20.9%	
/ /		
	13.9%	\
/ /	15.5%	\ \
		\ \
100°	7.0%	100°
1 1 1-	1	1 1
90°		90°
80°		80°
80'\ \		/ /80
\ \		4 /
60°		000
90.		60°
\ /		
30°		
	0°	
Back		Front

% Lamp Lm	Uplight 180° 25.9%	
100°	19.4%	100°
90°		60°
30° Back	0°	Front

Luminaire Classification System (LCS)				
LCS Zone	Angles	% Lamp	% Lum	
FL	0° - 30°	13.2%	13.2%	
FM	30° - 60°	41.0%	41.0%	
FH	60° - 80°	20.2%	20.2%	
FVH	80° - 90°	0.3%	0.3%	
BL	0° - 30°	6.1%	6.1%	
BM	30° - 60°	7.2%	7.2%	
BH	60° - 80°	13.0%	13.0%	
BVH	80° - 90°	4.9%	4.9%	
UL	90° - 100°	0.3%	0.3%	
UH	100° - 180°	0.0%	0.0%	
Totals		100.0%	100.0%	
	N1 - BUG: I	31 U0 G1		
N2 - BUG: B1 U0 G1				
	N3 - BUG: B1 U0 G1			
N4 - BUG: B2 U0 G1				

N5 - BUG: B2 U0 G2

Luminaire	Luminaire Classification System (LCS)			
LCS Zone	Angles	% Lamp	% Lum	
FL	0° - 30°	12.5%	12.5%	
FM	30° - 60°	31.1%	31.1%	
FH	60° - 80°	6.2%	6.2%	
FVH	80° - 90°	0.1%	0.1%	
BL	0° - 30°	12.5%	12.5%	
BM	30° - 60°	31.3%	31.3%	
BH	60° - 80°	6.2%	6.2%	
BVH	80° - 90°	0.1%	0.1%	
UL	90° - 100°	0.0%	0.0%	
UH	100° - 180°	0.0%	0.0%	
Totals		100.0%	100.0%	
	N1 - BUG: I	32 U0 G0		
	N2 - BUG: B2 U0 G0			
	N3 - BUG: B2 U0 G0			
N4 - BUG: B2 U0 G0				
N5 - BUG: B3 U0 G0				

Luminaire	Luminaire Classification System (LCS)			
LCS Zone	Angles	% Lamp	% Lum	
FL	0° - 30°	8.3%	8.3%	
FM	30° - 60°	27.8%	27.8%	
FH	60° - 80°	13.3%	13.3%	
FVH	80° - 90°	0.4%	0.4%	
BL	0° - 30°	8.2%	8.2%	
BM	30° - 60°	27.9%	27.9%	
BH	60° - 80°	13.6%	13.6%	
BVH	80° - 90°	0.4%	0.4%	
UL	90° - 100°	0.0%	0.0%	
UH	100° - 180°	0.0%	0.0%	
Totals		100.0%	100.0%	
	N1 - BUG: I	31 U0 G1		
N2 - BUG: B2 U0 G2				
N3 - BUG: B2 U0 G2				
N4 - BUG: B3 U0 G3				
N5 - BUG: B3 U0 G3				

Luminaire Classification System (LCS)				
LCS Zone	Angles	% Lamp	% Lum	
FL	0° - 30°	15.5%	15.5%	
FM	30° - 60°	36.2%	36.2%	
FH	60° - 80°	18.1%	18.1%	
FVH	80° - 90°	0.3%	0.3%	
BL	0° - 30°	8.6%	8.6%	
BM	30° - 60°	13.5%	13.5%	
BH	60° - 80°	7.6%	7.6%	
BVH	80° - 90°	0.2%	0.2%	
UL	90° - 100°	0.0%	0.0%	
UH	100° - 180°	0.0%	0.0%	
Totals		100.0%	100.0%	
N1 - BUG: B1 U0 G1				
N2 - BUG: B1 U0 G1				
N3 - BUG: B2 U0 G1				
N4 - BUG: B2 U0 G2				
N5 - BUG: B2 U0 G2				



Project location:		
Project name:		
Model code #:	Date	

Fixture type:	nerinorthamerica.com	
	Rev. A - 2016	

LIGHT NOVA

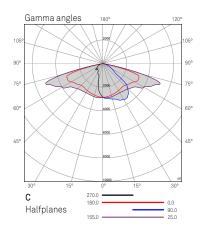
LED Source - Comfort range Contemporary

PHOTOMETRIC VALUE

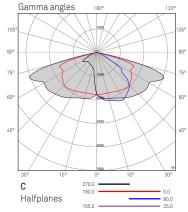
LM-79 test and reports are performed in accordance with IESNA standards.

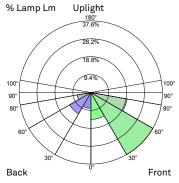
The gamma angles diagram refer to the flux of 7,500 lm max.

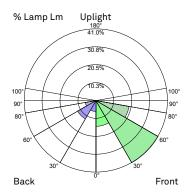
OPTIC NLG 21 - Type III Medium Full Cutoff



OPTIC NLG 22 - Type III medium Full Cutoff







Luminaire Classification System (LCS)			
LCS Zone	Angles	% Lamp	% Lum
FL	0° - 30°	14.1%	14.1%
FM	30° - 60°	37.6%	37.6%
FH	60° - 80°	19.4%	19.4%
FVH	80° - 90°	0.3%	0.3%
BL	0° - 30°	8.3%	8.3%
BM	30° - 60°	12.9%	12.9%
BH	60° - 80°	7.3%	7.3%
BVH	80° - 90°	0.2%	0.2%
UL	90° - 100°	0.0%	0.0%
UH	100° - 180°	0.0%	0.0%
Totals		100.0%	100.0%
N1 - BUG: B1 U0 G1			
N2 - BUG: B1 U0 G1			
N3 - BUG: B1 U0 G1			
N4 - BUG: B2 U0 G2			
N5 - BUG: B2 U0 G2			

Luminaire	Luminaire Classification System (LCS)			
LCS Zone	Angles	% Lamp	% Lum	
FL	0° - 30°	14.7%	14.7%	
FM	30° - 60°	41.0%	41.0%	
FH	60° - 80°	19.2%	19.2%	
FVH	80° - 90°	0.3%	0.3%	
BL	0° - 30°	6.2%	6.2%	
BM	30° - 60°	12.1%	12.1%	
BH	60° - 80°	6.2%	6.2%	
BVH	80° - 90°	0.2%	0.2%	
UL	90° - 100°	0.0%	0.0%	
UH	100° - 180°	0.0%	0.0%	
Totals		100.0%	100.0%	
N1 - BUG: B1 U0 G1				
N2 - BUG: B1 U0 G1				
N3 - BUG: B1 U0 G1				
N4 - BUG: B1 U0 G1				
N5 - BUG: B2 U0 G2				